

Clean Fuel & Lubricant Solutions

Filters • Filter Heads • Manifolds • Kits • Fuel Carts • hP Filters and Heads • DEF • TRAP • Accessories







Why Filter Fuels & Lubricants?

Today's sophisticated equipment, such as diesel engines with increased injection pressures, requires higher cleanliness levels than ever before. Donaldson bulk filtration systems save on costly component replacement, prevent unplanned downtime and prevent a decrease in fuel efficiency due to injector wear. In short, **Donaldson reduces your total cost of ownership.** Learn more about all things related to diesel fuel at MyCleanDiesel.com.







Table of Contents

- 3 Why Do I Need Clean Fuel?
- 4 What is Clean Fuel?
- 6 How Do I Get Clean Fuel?
- 8 Clean Diesel Kits
- 9 Clean Diesel Carts
- 10 Fuel and Lubricants Filters
- 12 Filter Heads
- 14 Manifolds
- 16 Bulk hP Filters and Heads
- 18 Clean DEF Filter
- 20 T.R.A.P.™ Breather
- 22 Reservoir Air Dryer
- 24 Accessories
- 26 System Sizing and Design
- 30 Filter Flow Rates and Pressure Drops





DIESEL IS DIRTY.

As diesel travels from refinery to terminal locations to local bulk storage and finally to your bulk tank, it picks up contamination that is **deadly to today's engines**.

DIRT IS BAD.

Your local distributor likely delivers diesel that meets or exceeds fuel-industry standards for cleanliness. This is **not clean enough** for your equipment.

ACHIEVE NO REL

By filtering dirt, water and other contaminants before your fuel ever touches your equipment, you'll eliminate costly downtime, **Keep Running** and **Achieve More.**

GET A CLEAN SOLUTION.

To ensure that you're pumping clean, dry fuel into your equipment, call or email a Donaldson Clean Solutions expert. No matter where you are or the size of your operation, there's a Clean Solution that will help you **Achieve More.**

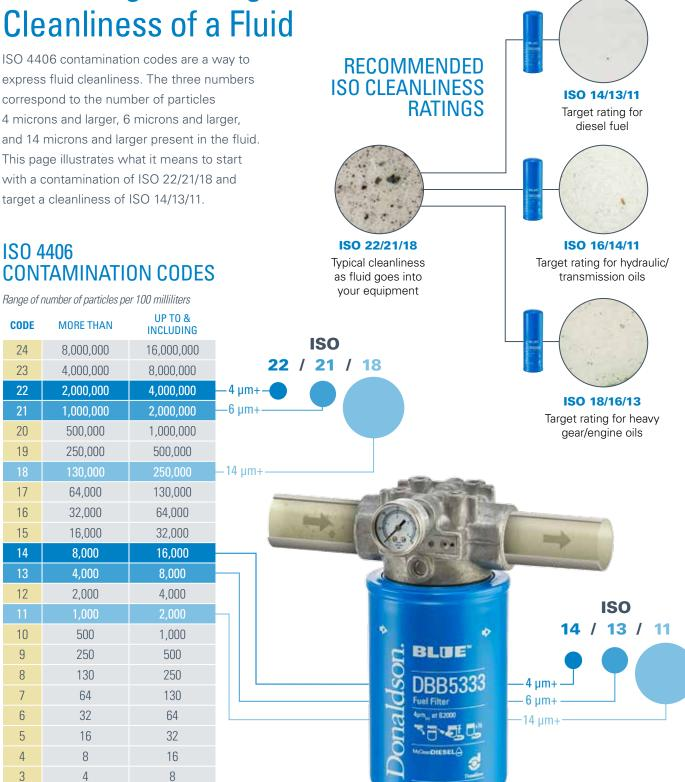






Achieving the Target Cleanliness of a Fluid

ISO 4406 contamination codes are a way to express fluid cleanliness. The three numbers correspond to the number of particles 4 microns and larger, 6 microns and larger, and 14 microns and larger present in the fluid. This page illustrates what it means to start with a contamination of ISO 22/21/18 and target a cleanliness of ISO 14/13/11.



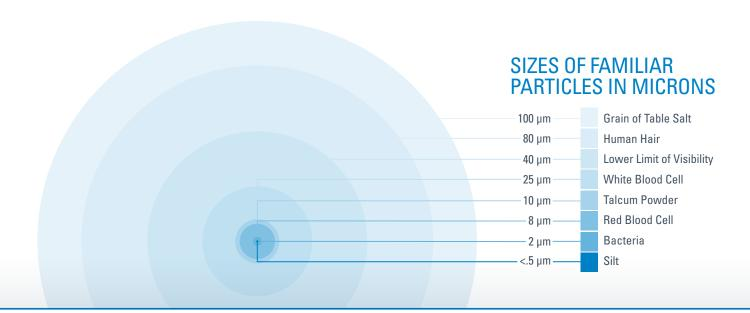
2

2

4







Donaldson Delivers

Water Protection

Are your bulk fluids passing large amounts of free water downstream – contaminating vehicles and equipment?

Donaldson's water absorbing filter with super absorbent polymer media, DBB0248, will stop flow if large amounts of free water are detected in your ethanol-free fluids. Designing systems with water absorbing filters requires careful sizing considerations. A Donaldson specialist will assist in configuring a system that meets your specific needs for flow and pressure drop.



Choosing the Ideal Filters for Your System Doesn't Need to be Complicated

- Select the **right filter** to achieve **targeted ISO cleanliness**. Proper design of the system will help avoid unnecessary costs.
- 2 Determine the **working pressure** of the system and select the filter line compatible with that pressure.
- Different types of fluids have different properties. Fluid viscosity plays an important role in restricting the flow through filters. Select a filter that has compatible media-to-fluid properties and will maintain adequate flow and avoid excessive pressure drops. See pages 30-31 for filter flow rates and pressure drops.





Donaldson Delivers

Superior Bulk Fluid Filtration

Lower Total Cost of Ownership Avoid Unplanned Downtime Maximize Fuel Efficiency Low Installation Costs Custom Designs Modular Solutions
Compact Installation
Low Inventory Costs
Easily Shipped
Easily Serviced



Clean.

Donaldson single-pass filtration on the inlet removes contamination before it can enter your storage tank and contaminate it.

Compact and easy to replace, Donaldson filters are an important line of defense in maintaining fluid quality and can be configured for high flow rates while minimizing pressure drop.

Protect.

Water absorbing filters, T.R.A.P.™ Breathers and Reservoir Air Dryers reduce the risk of moisture and contaminants entering a bulk storage tank so fluids are kept clean and dry. Used together, they'll help guard fluids from free water, airborne contamination and microbial growth for as long as they stay in storage.



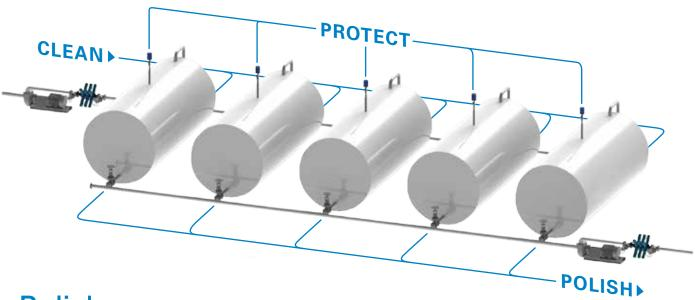












Polish.

Unstable fluids and the tank itself can be a source of contamination. Final filtration on the outlet with Donaldson filters ensures that targeted ISO cleanliness levels are achieved before fluids are pumped into your system.

Achieve More.













Clean Diesel Kits

Donaldson Clean Diesel Kits provide simple, effective outlet filtration on fuel dispensers to allow you to pump clean fuel into your vehicles and equipment.

These kits are easy to install on any fuel dispenser and come with everything needed to filter out even the finest contaminants before they can enter your equipment's fuel system. With the included easy-to-follow, step-by-step instructions, you'll have effective, efficient filtration in minutes.





COMPACT X011745 Parallel Filtration

For flow rates up to 32 GPM / 121 LPM

The Compact Clean Diesel Kit is designed for use on mobile service trucks, slip tanks, D-tanks, inside fuel dispensers and other tight locations.



HIGH-CAPACITY X011450

Parallel Filtration

For flow rates up to 125 GPM / 473 LPM

The High Capacity Clean Diesel Kit includes a dual head with two identical filters plumbed in parallel to accommodate higher flow rates and usage volumes.



STANDARD X011448 Parallel Filtration

For flow rates up to 65 GPM / 246 LPM

The Standard Clean Diesel Kit is perfect for smaller operations that need clean fuel delivered efficiently in any environment.



CLEAN AND DRY X011449

Series Filtration

For flow rates up to 50 GPM / 189 LPM

The Clean and Dry
Diesel Kit removes fuel
contamination, stops water
and provides extra protection
for your fuel in storage with
the T.R.A.P.™ Breather.

See page 13 for Parallel and Series Filtration Flow Paths





Clean Diesel Carts

Clean Diesel Carts are the perfect solution for fuel transfer and kidney loop applications. A high efficiency fuel filter and water absorber (included) work together to ensure that your diesel is both clean and dry.

The carts are powered by top quality pumps in your choice of AC 120V, DC 12V, or DC 24/12V. Maximum flow rates range from 15 gpm / 56 lpm to 21 gpm / 80 lpm, which makes short work of cleaning small to medium sized tanks. Easy to read, green to red service indicators on the two filters function independently, alerting the operator when one of the filters needs changing.









Clean Fuel Cart



Clean Fuel Cart

Part Number	X011407	X011408	X011431		
Replacement Filter Elements	DBB8666 Fu	DBB8666 Fuel Filter & DBB0248 Water Absorbing Filter			
Target ISO Cleanliness		14/13/11 or better			
Fluid Compatibility	All diese	All diesel fuels and up to B20 bio-diesel blends			
Efficiency		4 micron @ Beta 2000			
Water Absorbing Filter	St	Stops all free and emulsified water			
Service Interval	25 psi service indicator moves from green to red				
Pump Model	Piusi® Panther 56	Piusi® Panther DC 12V	Piusi® Panther DC 24/12V		
Power Consumption	700 Watts	420 Watts (35 amps @ 12V)	600 Watts (25 amps @ 24V) 192 Watts (16 amps @ 12V)		
Working Pressure	23 psi / 160 kPa / 1.6 bar 22 psi / 150 kPa / 1.5 bar		kPa / 1.5 bar		
Relief	Internal bypass valve				
Max. Flow Range	15 gpm / 56 lpm	15 gpm / 56 lpm	18 gpm / 70 lpm @ 24V 9 gpm / 35 lpm @12V		
Duty Cycle	Continuous	30 minutes	30 minutes		





Fuel and Lubricants Filters

Donaldson Clean Solutions filters provide unsurpassed cleanliness in a single pass. They are perfect for inlet and outlet filtration applications. Their spin-on design enables fast and simple filter changes without special tools and provides greater protection from contamination during service than traditional cartridge style filters.

These filters incorporate our best technology and construction to handle all fuels and lubricants in all as operating environments. Donaldson Electrostatic Reduction Technology (DERT) prevents filter media damage from electrostatic discharge. Epoxy is used in filter construction for increased fluid compatibility. E-coating provides maximum corrosion resistance and epoxy adhesion. Viton® O-rings provide reliable sealing and maximum fluid compatibility.

Viton® is a registered trademark of E.I. DuPont de Nemours and Company.




FEATURES

- Highly efficient, state-of-the-art filter media and design
- Unsurpassed filter efficiency
- Cleans to target ISO cleanliness in a single pass
- Modular design can be configured for virtually any flow rate or usage level
- Fast and easy to service

APPLICATIONS

- Single pass filtration for clean fluid transfers
- High efficiency kidney looping
- Inlet and outlet filtration at bulk storage tanks
- Dispenser "polishing" filtration on fuel pumps and hose reels
- Mobile and stationary applications



Filter media damage from Electrostatic Discharge (ESD).

D.E.R.T.™

Donaldson Electrostatic Reduction Technology

Electrostatic discharge can be created when diesel fuel or light oils pass through filter media at high flow rates.

The fluid being filtered may have inadequate conductivity to dissipate the charge generated by high flow filtration applications. The electrical charge can build-up in the fluid until it discharges or sparks across the filter, burning holes in the filter media and letting through harmful contaminants.

Donaldson's proprietary Electrostatic Reduction Technology neutralizes electrical charge and prevents damage to the filter media. This enables efficient single pass fuel filtration in high flow applications.



Fuel and Lubricants Filters



				和本体			
	Compact	Compact		and the second s		What is the state of the state	Water
	Fuel Filter	Winter Fuel Filter	Fuel Filter	Winter Fuel Filter	Light Oil Filter	Heavy Oil Filter	Absorbing Filter
Part Number	DBB5333	DBB7733	DBB8666	DBB8777	DBB8665	DBB8664	DBB0248
Target ISO Cleanliness*	14/13/11 or better	16/14/11	14/13/11 or better	16/14/11	16/14/11	18/16/13	Not Applicable
Efficiency	4 micron @ Beta 2000	7 micron @ Beta 2000	4 micron @ Beta 2000	7 micron @	Beta 2000	25 micron @ Beta 2000	Not Applicable
Fluid Compatibility	All diesel fuels				Transmission and hydraulic oil	Engine and gear oil	Ethanol-free fluids
Recommended Viscosity Range	<100 cSt				<500 cSt	<6000 cSt	<1500 cSt
Working Pressure	350 psi / 2413 kPa / 24.1 bar						
Element Collapse Pressure	150 psi / 1034 kPa / 10.3 bar						
Rated Static Burst	800 psi / 5516 kPa / 55.2 bar						
Max. Flow Range**	32 gpm / 121 lpm			(65 gpm / 246 lpm	٦	
D.E.R.T.***	Yes				No		
Nominal Dimensions	5" x 7.5" / 12.7 cm x 19.1 cm			5" x 14.25" / 12.7 cm x 36.2 cr	n		
Operating Temperature		-40 to 245 °F	/-40 to 118°C		-40 to 190 °F / -40 to 88 °C	-40 to 245 °F	/-40 to 118 °C

*Select the proper filter by fluid type and OE recommended ISO code. Do not over-filter fluids. Doing so may result in the stripping of beneficial additive.

**Actual flow rate varies based on fluid viscosity, pumping pressure and filter loading.

***DERT™ Donaldson Electrostatic Reduction Technology prevents media damage during high flow fuel applications.

See pressure drop/flow rate charts on page 30-31.













Filter Heads

Clean Solutions filter heads feature robust, aluminum construction with steel inserts to minimize metal-to-metal galling between the head and the filter, even when used with diesel fuel.

The threaded insert contains an O-ring seal to completely seal the clean side of the filter from the dirty side for maximum protection. Viton® seals are compatible with a wide range of fluids and maintain their integrity in cold weather.

For maximum cleanliness, use Clean Solutions filter heads with Clean Solutions filters.

Viton® is a registered trademark of E.I. DuPont de Nemours and Company.



- Steel inserts are safe to use with diesel fuel
- Threads contain an O-ring to completely seal the clean side from the dirty side of the filter
- Heads are pre-ported for optional pressure gauges and service indicators



APPLICATIONS

- For use with Clean Solutions filters
- Compatible with all diesel fuels and lubricants



Single

Filter Head



Single Filter Head

11/4" NPTF



Dual Filter

Head

	1	Dog.	
DIESEL		lkon.	
ina i		6	Q.

28			
		1	-0-
		150	
AT PERSON	10	MA	23.
		1	
	- 40	PS.	5
0			110
		¥	
		20	SM

Part Number	P570329	P570330	P568583
Connection	SAE-20 O-ring	11/4" NPTF	1½" SAE 4-Bolt Code 61 Flange
Filter Quantity*	1	1	2
Max. Flow Range**	65 gpm / 246 lpm 125 gpm / 473 lpm		
Fluid Compatibility	All diesel fuels and lubricants		
Working Pressure	350 psi / 2413 kPa / 24.1 bar		
Rated Static Burst	800 psi / 5516 kPa / 55.2 bar		
Operating Temperature	-40 to 245 °F / -40 to 118 °C		
Indicator Port	Use to adapt pressure gauges or samping ports (sold separately)		
Materials	Aluminum head with threaded steel inserts and Viton® seals		
Compatible Filters	DBB8664, DBB8665, DBB8666, DBB5333, DBB0248, DBB8777, DBB7733		

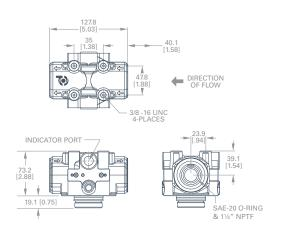
*Filters sold separately

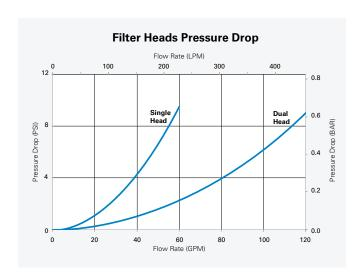
**Actual flow rate varies based on fluid viscosity, pumping pressure and filter loading.



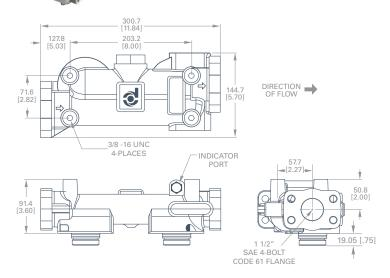


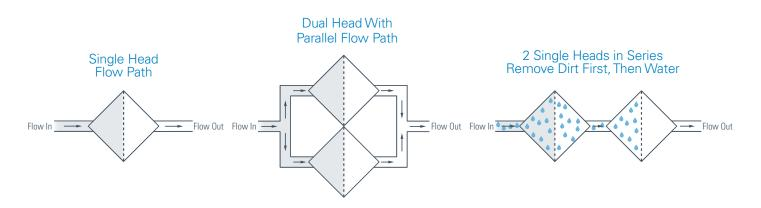






Dual Filter Head P568583









Manifolds

Clean Solutions Filter Manifolds expand capacity or increase flow rate beyond the capability of a single or dual filter head. Two or more manifolds can be plumbed together to accommodate even larger flow rates.

Manifolds split flow evenly between the individual filters. Fluid passes through only one of the filters on its way across the manifold. Dividing the flow between multiple filters plumbed in parallel reduces the pressure drop through each filter.

The combination of Clean Solutions manifolds and filters ensure that your equipment receives the cleanest possible fuel and oil.



			ulle.		-	
		4 Filter Manifold	8 Filter Manifold	10 Filter Manifold	Inline 12 Manifold*	
	Part Number	P561880	P568932	P568933	DFF1012	
	Filter Quantity**	4	8	10	Up to 12	
	Mounting Connection	2" ANSI 150 Flange		4" ANSI 150 Flange		
No. 1	Max. Flow Range***	250 gpm / 946 lpm	500 gpm / 1893 lpm	600 gpm / 2271 lpm	700 gpm / 2650 lpm	
	Shipping Weight	140 lbs / 64 kg	310 lbs / 141 kg	390 lbs / 177 kg	128 lbs / 58 kg	
Pressure Gauges		2 pcs 0-160 psi / 0-11 bar gauges included Accessories Sold Separately				
	Sampling	Includes up-stream and down-stream r sampling ports with M16 x 2 thre			mess	
	Fluid Compatibility		All diesel fuels	and lubricants		
	Working Pressure	290	NSI B16.5 flange rati psi / 1999 kPa / 20.0 up to 100 °F / 38 °C) bar	150 psi / 1034 kPa / 10.3 bar	
	Construction	Painted carbo	n steel pipe with alu	minum heads	No external aluminum	
	Compatible Filters	DBB8664, DBB8665, DBB8666, DBB8777, DBB0248			B0248	
	Operating Temperature	-40 to 245 °F / -40 to 118 °C				

*Inline 8 Manifolds are available upon request.
**Filters sold separately
***Actual flow rate varies based on fluid viscosity, pumping pressure and filter loading.

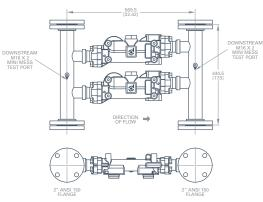




FEATURES

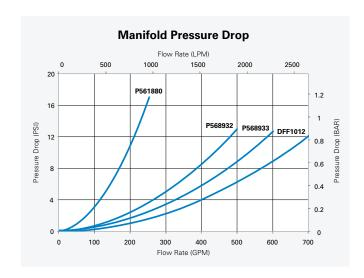
- Fast, easy and safe to service
- Requires no electrical or air hook-ups
- Large capacity in small footprint
- Flexible mounting options (horizontal or vertical)
- Cost effective high capacity system

4 Filter Manifold P561880

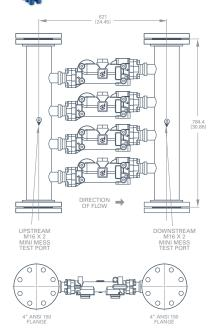


APPLICATIONS

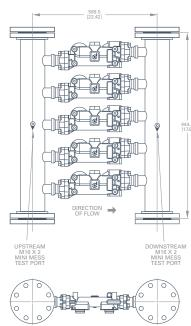
- Bulk fuel and lubricant filtration and water removal
- High flow transfer into or out of tanks and dispensing equipment
- Hard-to-filter high viscosity oils
- Inline industrial filtration of gear oils and lubricants
- Kidney loop applications



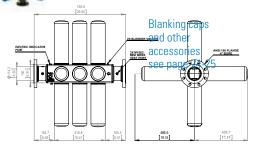
8 Filter Manifold P568932















Bulk hP Filters and Heads

Filtering oil prior to dispensing into equipment is critical to meet the ISO cleanliness specifications demanded by today's OEM's. Donaldson Bulk hP filters provide high efficiency filtration in a single pass.

Service shops use high pressure pumps to force oil through long lengths of piping and hose reels prior to dispensing into equipment. Donaldson Bulk hP filters remove contaminants delivered in oil and picked up in storage or delivery lines during final transfer. They ensure the required ISO cleanliness level is met every time.







hP Single Head

hP Head with Bypass



Part Number	P566023	P566024	
Working Pressure	1000 psi / 6894 kPa / 68.9 bar		
Indicator	Yes		
Bypass Valve	No Yes - 50 psi 345 kPa / 3.4 l		
Connections	SAF-16 O-ring		



	Bulk hP Filter	Bulk hP Filter	Bulk hP Filter	
Part Number	P565184	P565185	P565183	
Target ISO Cleanliness	14/13/11	16/14/11	18/16/13	
Fluid Compatibility	Petroleum based oils			
Max. Flow Range	50 gpm / 189 lpm			
Efficiency	4 micron @ Beta 2000	8 micron @ Beta 2000	14 micron @ Beta 2000	
Working Pressure	1000 psi / 6894 kPa / 68.9 bar			
Element Collapse Pressure	300 psi / 2068 kPa / 20.7 bar			
Application	Hydraulic, gear, transmission and engine oils			
Rated Static Burst	2200 psi / 15,168 kPa / 151.7 bar			

APPLICATIONS

• Mobile service trucks

• Other higher pressure single pass applications

• Lube shops



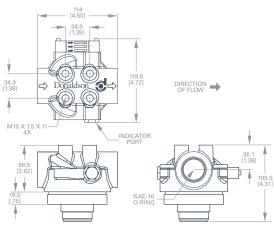


FEATURES

- Up to 1000 psi / 6894 kPa / 68.9 bar working pressure
- Extended life filters with high dirt holding capacity
- Easy disposal with recyclable can and incinerable element
- Compact design requires only 1.5" / 38 mm clearance for servicing



Bulk hP Filter Heads P566023 | P566024

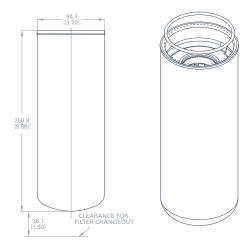


Flow Rate (LPM) 25 50 100 125 150 175 1.2 16 12 Pressure Drop 0.4 10 40 50 Flow Rate (GPM)

hP Filter Head Pressure Drop

See pressure drop / flow rate curves on page 31.





WARNING

THERMAL EXPANSION Donaldson highly advises following the pump manufacturer's relief recommendations. Pump manufacturers offer relief valves to protect against over pressurization. A mere 10 °F / 5.5 °C increase in oil temp can add 450 psi / 3103 kPa / 31 bar to the system while the pump is shut off.

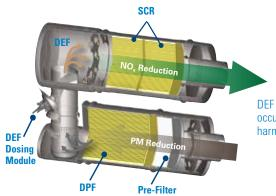




Clean DEF Filter

Today's Selective Catalytic Reduction (SCR) emissions control systems require clean Diesel Exhaust Fluid (DEF) for precise dosing and complete atomization to occur. However, contamination from transfer and storage or corrosion from incompatible materials can prevent your SCR system from getting the clean DEF it needs for proper operation.

The Donaldson DEF filter catches contaminants before they reach your vehicle or equipment and the onboard DEF filter. Clean DEF ensures proper function of the SCR and extends the life of the onboard DEF filter.



DEF must be clean for proper dosing to occur and turn NOx from exhaust into harmless nitrogen and water vapor.



FEATURES

- 1 micron at beta 5000 efficency
- 316 stainless steel housing
- Precise knife edge internal seal
- · Heavy duty construction
- Maximum working pressure of 300 psi
- Leak-free O-ring seal
- Integrated gauge/sample ports
- Replacement filters available individually

APPLICATIONS

• DEF dispensers up to 10 GPM





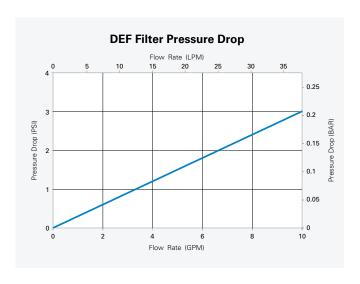


PART NUMBERS

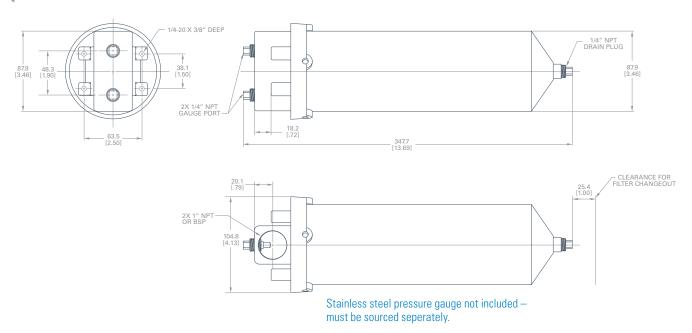
- P575057 DEF Filter Housing 1" NPT
- P575058 DEF Filter Housing 1" BSPT
- P575059 Clean DEF Filter
- P575060 DEF Housing Replacement O-ring

MOUNTING BRACKET









ACAUTION

DEF IS HIGHLY CORROSIVE. All pipe fittings must be compatible with DEF. Most plastics as well as stainless steel are acceptable. Carbon steel, zinc, aluminum, brass, copper, etc. are not recommended due to undesirable chemical reactions. If any of these materials are used in your system they should be immediately replaced with a compatible material.





T.R.A.P.™ Breather

The Thermally Reactive Advanced Protection (T.R.A.P.) Breather assembly protects the fluids in your storage tank from airborne pvarticulate moisture contamination and ambient moisture.

It combines a high capacity 3 micron air filter with a deliquescent breather that dries itself when air is expelled from the tank. This self-regenerating capability of T.R.A.P. enables extended life and functionality.

Keep your fluids clean and dry with a Donaldson T.R.A.P. Breather.



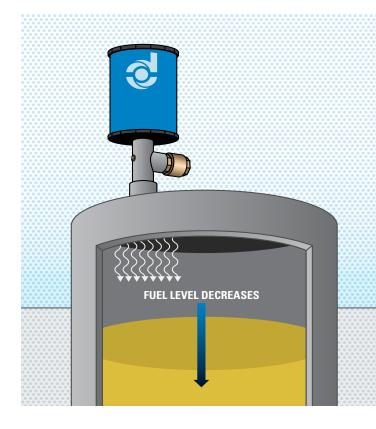


Tanks sizes above 10,000 gal. / 37,854 l. may require multiple units and pressure vaccum relief valves.

Contact Donaldson for assistance.



T.R.A.P. Breather



Assembly Part Number	X920006
Efficiency	97% efficient @ 3 microns
Max. Flow Range	Combined inlet and outlet flow up to 400 gpm / 1500 lpm maximum
Overflow Check Valve	Opens at 10 mbar / 4" H ₂ O
Operating Temperature	-40 to 200 °F / -40 to 93 °C
Fluid Compatibility	Safe for use with all fuels and lubricants
Indicator	Standard mechanical
Height	16" / 410 mm
Construction	ABS housing, Urethane end caps
Connection	1½" NPT female
Replacement filter	P923075 spin on



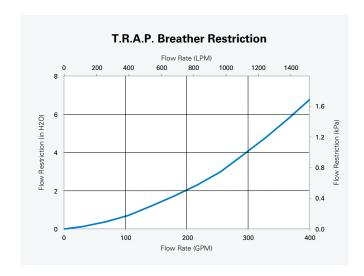


FEATURES

- High efficency air filtration
- Longer life and lower airflow restriction than typical silica gel breathers
- Self-regenerating moisture adsorption
- Easy to service

APPLICATIONS

- For use with all diesel fuels and lubricants
- Above and below ground tanks
- Mobile service trucks
- Indoor or outdoor applications
- Most tanks up to 10,000 gal. / 37,854 liters (large tanks may require multiple units)

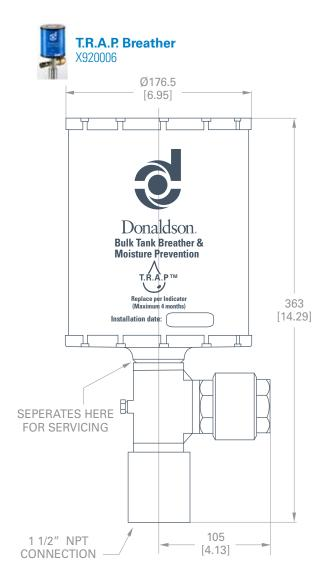




A WARNING

Always locate your tank's name plate and cross check against the flow chart above to ensure safety. Use maximum flow INTO tank for validating pressure rating and flow OUT OF tank for vacuum ratings.

DO NOT EXCEED TANK PRESSURE OR VACUUM.







Reservoir Air Dryer

The Donaldson Reservoir Air Dryer eliminates the need to continually replace conventional desiccant breathers, enhancing reservoir breathing systems by continuously purging and dehydrating reservoir headspace.

With no electrical requirements, the Donaldson Reservoir Air Dryer combats ambient ingression of moisture by introducing a steady stream of clean, dry air to the reservoir. This constant airflow helps sustain optimal conditions and prevents the formation of condensation and rust in the reservoir, minimizing the potential for particulate and water ingression through reservoir access points.

When combined with a T.R.A.P. Breather, the complete system keeps moisture and contamination out, even if fluid flow rate out of the tank surpasses the Reservoir Air Dryer flow rate into the tank.



Reservoir Air Dryer

Assembly Part Number Efficiency Reduces dew point as much as 150 °F (83 °C) Outlet Flow Volume @ 100 psi and dew point suppression Inlet Air required @ 100 psi Pre-Filter Condition Visual Indicator (Green/Red) Pressure Regulator Dial Gauge Coalescer Drain Automatic Float Type Max Working Pressure 116 psi (800 kPa / 8.00 bar) Max Operating Temperature 125°F (52°C) Fluid Compatibility Petroleum and Phosphate Ester Fluids, Diesel Fuels' Inlet/Outlet Connection ¼" NPT Mounting Bracket 3/8" - 16 UN Threaded Nut Weight <5 lbs (<3 kgs) Replacement Coalescing Pre-Filter			Reservoir Air Dryer
Outlet Flow Volume @ 100 psi and dew point suppression Inlet Air required @ 100 psi O.8 scfm (14.2 slpm) maximum Pre-Filter Condition Visual Indicator (Green/Red) Pressure Regulator Dial Gauge Coalescer Drain Automatic Float Type Max Working Pressure 116 psi (800 kPa / 8.00 bar) Max Operating Temperature 125°F (52°C) Fluid Compatibility Petroleum and Phosphate Ester Fluids, Diesel Fuels' Inlet/Outlet Connection ¼" NPT Mounting Bracket 3/8" - 16 UN Threaded Nut Veight Visual Indicator (Green/Red) Pressure Regulator Dial Gauge Petroleum and Phosphate Ester Fluids, Diesel Fuels' Inlet/Outlet Connection 5/4" NPT		Assembly Part Number	P575852
and dew point suppression Inlet Air required @ 100 psi Pre-Filter Condition Pressure Regulator Coalescer Drain Max Working Pressure I16 psi (800 kPa / 8.00 bar) Max Operating Temperature Fluid Compatibility Inlet/Outlet Connection Mounting Bracket 3/8" - 16 UNThreaded Nut Weight Visual Indicator (Green/Red) Visual Indicator (Green/Red) Petrolaude Indicator (Green/Red) Inlet (900 kPa / 8.00 bar) Petrolaude and Phosphate Ester Fluids, Diesel Fuels' Inlet/Outlet Connection Mounting Bracket 3/8" - 16 UNThreaded Nut Veight		Efficiency	
Pre-Filter Condition Pressure Regulator Coalescer Drain Max Working Pressure 116 psi (800 kPa / 8.00 bar) Max Operating Temperature 125°F (52°C) Fluid Compatibility Petroleum and Phosphate Ester Fluids, Diesel Fuels' Inlet/Outlet Connection 1/4" NPT Mounting Bracket 3/8" - 16 UN Threaded Nut Veight Visual Indicator (Green/Red) Pressure Regulator Dial Gauge 116 psi (800 kPa / 8.00 bar) Petroleum and Phosphate Ester Fluids, Diesel Fuels' Inlet Outlet Connection 3/8" - 16 UN Threaded Nut			0.5 scfm (14.2 slpm) maximum
Pressure Regulator Coalescer Drain Automatic Float Type Max Working Pressure 116 psi (800 kPa / 8.00 bar) Max Operating Temperature 125°F (52°C) Fluid Compatibility Petroleum and Phosphate Ester Fluids, Diesel Fuels* Inlet/Outlet Connection ¼" NPT Mounting Bracket 3/8" - 16 UN Threaded Nut Veight <5 lbs (<3 kgs)		Inlet Air required @ 100 psi	0.8 scfm (22.7 slpm) maximum
Coalescer Drain Automatic Float Type Max Working Pressure 116 psi (800 kPa / 8.00 bar) Max Operating Temperature 125°F (52°C) Fluid Compatibility Petroleum and Phosphate Ester Fluids, Diesel Fuels* Inlet/Outlet Connection ¼" NPT Mounting Bracket 3/8" - 16 UN Threaded Nut Veight <5 lbs (<3 kgs)		Pre-Filter Condition	Visual Indicator (Green/Red)
Max Working Pressure 116 psi (800 kPa / 8.00 bar) Max Operating Temperature 125°F (52°C) Fluid Compatibility Petroleum and Phosphate Ester Fluids, Diesel Fuels* Inlet/Outlet Connection ¼" NPT Mounting Bracket 3/8" - 16 UN Threaded Nut Weight <5 lbs (<3 kgs)		Pressure Regulator	Dial Gauge
Max Operating Temperature 125°F (52°C) Fluid Compatibility Petroleum and Phosphate Ester Fluids, Diesel Fuels* Inlet/Outlet Connection ¼" NPT Mounting Bracket 3/8" - 16 UN Threaded Nut Weight <5 lbs (<3 kgs)		Coalescer Drain	Automatic Float Type
Fluid Compatibility Petroleum and Phosphate Ester Fluids, Diesel Fuels* Inlet/Outlet Connection ¼" NPT Mounting Bracket 3/8" - 16 UN Threaded Nut Veight <5 lbs (<3 kgs)		Max Working Pressure	116 psi (800 kPa / 8.00 bar)
Inlet/Outlet Connection Mounting Bracket 3/8" - 16 UN Threaded Nut Weight <5 lbs (<3 kgs)		Max Operating Temperature	125°F (52°C)
Mounting Bracket 3/8" - 16 UN Threaded Nut Weight <5 lbs (<3 kgs)		Fluid Compatibility	
Weight <5 lbs (<3 kgs)		Inlet/Outlet Connection	1/4" NPT
		Mounting Bracket	3/8" - 16 UNThreaded Nut
Replacement Coalescing Pre-Filter	000000	Weight	<5 lbs (<3 kgs)
		Replacement	Coalescing Pre-Filter

The Reservoir Air Dryer is not recommended for use on gasoline holding tanks or for the head space of any flammable liquid (Flash Point of 100F/38C)





FEATURES

- The clean, dry air sweep dehydrates the reservoir headspace and removes dissolved moisture from exposed oils and fuels*
- Operates with standard plant air; instrument quality air is not required.
- Submicron coalescing air filter collects oil and water droplets and fine particles from inlet air
- Automatic drain purges captured liquid with no intervention required
- Visual indicator monitors filter condition
- Membrane air dryer reduces plant air dew point by as much as 150 °F (83 °C)
- Pressure regulator depressurizes the air and ensures that the proper flow rate of air is introduced into the reservoir

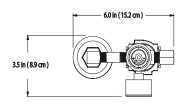
APPLICATIONS

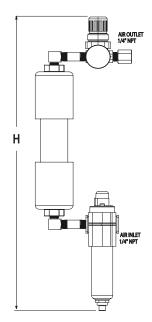
- Lubricant system reservoirs
- Diesel storage tanks
- Oil storage tanks
- Gear boxes
- Hydraulic system reservoirs



*The Reservoir Air Dryer is not recommended for use on gasoline holding tanks or for the head space of any flammable liquid (Flash Point of 100F/38C)











Accessories

PARTS

Part Number	Description	Application
DFF1005	I-12 Blanking Cap	Blank off up to 6 orifices on I-12 manifold for flush mounting
P563107	4-Bolt Code 61 Flange to 1½" NPT Adapter	Adapts P568583 Dual Head to 1½" NPT
P573642	Threaded Pipe Nipple	11/4" NPT, for connecting two P570330 single heads in series
P164050	Threaded Insert O-rings	Replacement O-rings for heads and manfiolds, Viton, not for use on hP
P564669	ABS Breather, 3 Micron	Small oil tanks under 250 gal. / 1000 liters, 1" NPT, splash containment for mobile applications

PRESSURE GAUGES AND SERVICE INDICATORS

Part Number	Description	Application
P574967	Electrical Service Indicator 50 psi / 345 kPa / 3.45 bar	Use with all Clean Solutions heads and manifolds, microprocessor compatible
P574177	Visual Service Indicator 50 psi / 345 kPa / 3.45 bar	For single heads and hP heads, industrial grade green to red
P165965	Visual Service Indicator 25 psi / 172 kPa / 1.72 bar	For single heads and hP heads, industrial grade green to red
P573682	Upstream Pressure Gauge Adapter	For single and dual heads, 1/8" NPT
P573681	Pressure Gauge, 0 – 60 psi / 414 kPa / 4.1 bar	For single and dual heads, 1/8" NPT, center back mount, 11/2" diameter, use with P573682 adapter
P563296	Pressure Gauge, 0-100 psi / 689 kPa / 6.89 bar	For single and dual heads, 1/8" NPT, center back mount, 2" diameter, use with P573682 adapter
P563809	Direct Gauge Adapter	For Clean Solutions manifolds, M16 x 2 to 1/4" NPT adapter, use to mount pressure gauge to test point
P562709	Pressure Gauge, 0-160 psi / 1103 kPa / 11.0 bar	For Clean Solutions manifolds, stem mount, 2½" diameter, use with P563809 adapter





SAMPLING TOOLS

Part Number	Description	Application
P573414	Upstream Sampling Port Adapter	For single, dual heads, and hP heads, SAE-4, use with P563224 for sampling
P573415	Upstream Indicator Port Adapter	For single, dual heads, and hP heads, SAE-4, use with P563224 for sampling
P563212	Test Point Heads and Manifolds	For all Clean Solutions manifolds, 1/8" NPT to M16 x 2
P563224	Test Point	For all Clean Solutions heads and manifolds, SAE-4 to M16 x 2, use with P573414 and P573415 adapters
P563250	Test Point Hose Assembly, 12"	1620 series M16 x 2 thread, for use with P563212 and P563224 mini mess test points
P563252	Test Point Hose Assembly, 24"	1620 series M16 x 2 thread, for use with P563212 and P563224 mini mess test points

TEST KIT

Part Number	Description	Application
X009329	Patch Test Kit	Test kit for measuring fluid cleanliness
P567869	0.8 Micron Membrane Filter	Spares for Patch Test Kit, purchase in multiples of 100
P567868	5.0 Micron Membrane Filter	Spares for Patch Test Kit, purchase in multiples of 100
P567865	Analysis Cards	Spares for Patch Test Kit, purchase in multiples of 50
P567861	120 ml Sample Bottle	Spare for Patch Test Kit

Accessories vary by geographical region. Consult your local Donaldson representative for more information.





The Importance of Temperature in Sizing Your Filtration System

Fluid viscosity, measured in centistokes (cSt) or Saybolt Seconds Universal (SSU or SUS), is the resistance of a fluid to flow (thickness of fluid). Low viscosity fluids pass through filters with less resistance than high viscosity fluids. Higher fluid viscosities have higher pressure drops due to higher resistance passing through the media.

The colder the fluid, the higher the viscosity, so the lowest potential temperature of the fluid during filtration is the best measure for sizing a bulk filtration system. Due to the high specific heat capacity of fluids, the lowest ambient temperature may not be an accurate reflection of the actual fluid temperature. Avoid oversizing your system by using the stored fluid temperature and not the lowest ambient temperature, which tends to be lower than the temperature of the fluid in storage or transport.



Temperature greatly impacts fluid viscosity. Consider that ISO 32 oil at 104 °F / 40 °C has the same viscosity as diesel fuel (similar to water). When temperatures drop to -4 °F / -20 °C, the viscosity of that ISO 32 oil increases dramatically to over 2,000 centistokes, which is similar to honey at room temperature.

FUEL/OIL KINEMATIC VISCOSITY COMBINED WITH TEMPERATURE IN CENTISTOKES CST

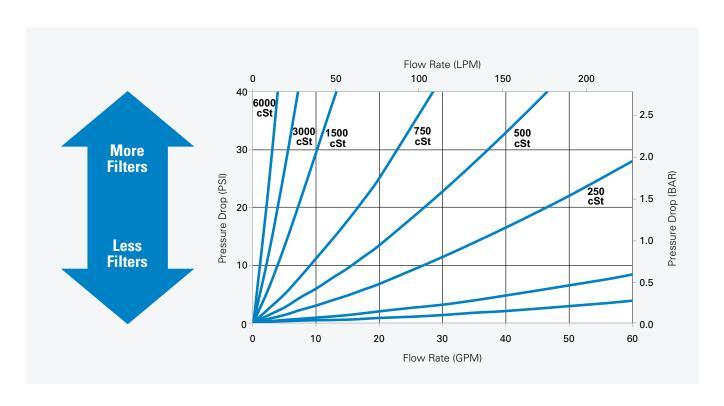
SAE Gear Oil			75W			80W		90			140		
SAE Engine Oil 5W		10W	DW 20			30	40 50						
ISO Gra	ISO Grade 15		22	32	46	68	100	150	220	320	460	680	
°F	°C	Diesel											
248	120				4	4	6	7	9	12	13	18	23
230	110				4	6	7	9	12	15	19	24	30
212	100		1	5	5	7	9	11	15	19	25	32	41
194	90		3	5	7	9	11	15	20	26	34	44	58
176	80		5	7	9	11	15	20	27	36	48	63	85
158	70		6	9	11	15	20	28	39	52	71	95	130
140	60		8	12	15	21	29	40	57	80	110	151	211
122	50		11	15	22	30	43	62	99	128	181	254	365
104	40	1	15	22	32	46	68	100	150	220	320	460	680
86	30	2	21	32	51	76	116	175	271	409	613	907	1,380
68	20	3	33	51	87	135	214	334	536	838	1,290	1,980	3,130
50	10	4	52	87	162	264	438	711	1,190	1,920	3,070	4,870	8,020
32	0	5	85	180	340	585	1,020	1,720	2,990	5,060	8,400	13,900	23,900
14	-10	9	185	375	820	1,500	2,770	4,880	8,890	15,700	27,200	47,000	85,000
-4	-20	15	400	800	2,350	4,650	91,20	16,800	32,300	60,000			



Bulk filtration systems must be designed properly to meet the desired ISO cleanliness code while maintaining the existing flow rates. The filter type and quantity of filters varies based on the desired cleanliness, system pressure and flow rate.

Increasing the flow rate will increase the pressure drop across a filter. If the pressure drop is too high, system flow rate can be reduced or damage to the filter can occur. To reduce the pressure drop, increase the number of filters in the system.

The chart below demonstrates the **pressure drop** experienced by a filter with various viscosities and flow rates. The steeper the pressure drop curve, the more filters that must be added to the system. Additional filters plumbed in parallel will decrease the flow rate per filter, lowering the pressure drop and allowing existing flow rates to be maintained.



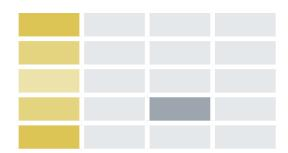



Steps to Sizing a Bulk Application

Define product flow rate, fluid type and pressure drop restriction. New systems should ideally have less than 15 psi / 1 bar pressure drop.

Use the table on the page 26 to
determine fluid viscosity using the fluid
type and temperature.


INFORMATION GATHERING
FLOW RATE:
FLUID TYPE:
PRESSURE DROP:
TEMPERATURE:







Select the appropriate filter based on desired ISO cleanliness code and working pressure (see pages 10 and 11).



You Don't Need To Do It Alone.

Let a Donaldson specialist assist you by providing recommendations on sizing, selection and positioning of Donaldson filters. You can help us design your system by providing:

Responses to steps 1-4 above.

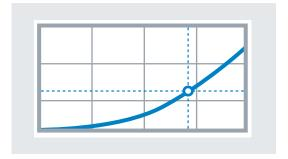
A schematic of your fluid transfer process (hand sketches work great), and/or

Photographs of your site (tanks, inlets and outlets).

Just call 855-518-7784 to get started.

4

Determine the filter pressure drop using the flow rate and the fluid viscosity according to the appropriate chart on pages 30 – 31. Add the manifold pressure drop using the flow rate on page 15 to calculate total pressure drop.



Divide total pressure drop through one filter by the desired system pressure drop. This number is equal to the amount of filter required to clean the fluid properly at the determined flow rate. If the pressure drop is more than 15 psi / 1 bar, go up one size.

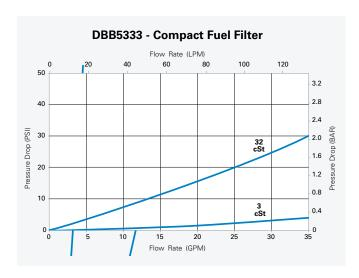


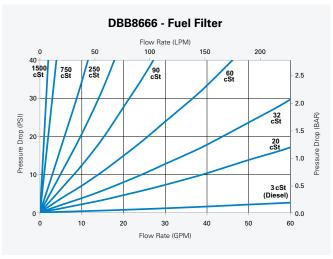


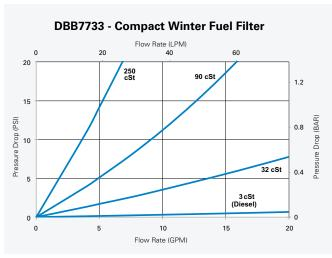


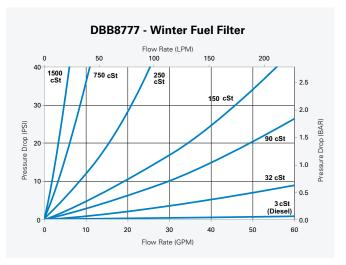
Flow Rates and Pressure Drops

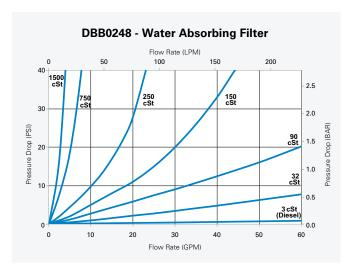
FUEL AND WATER ABSORBING FILTERS









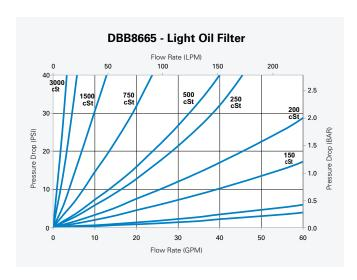


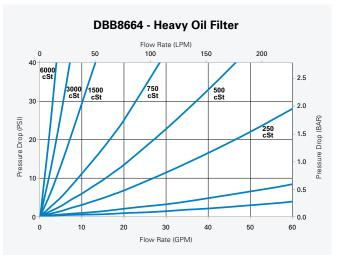


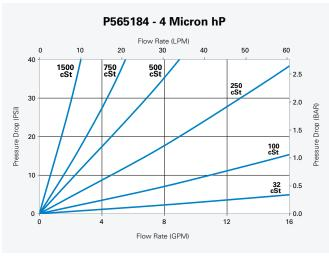


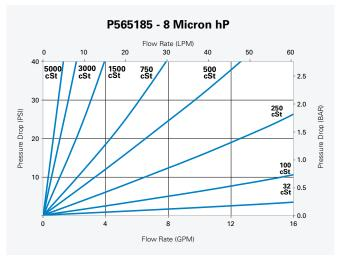
Flow Rates and Pressure Drops

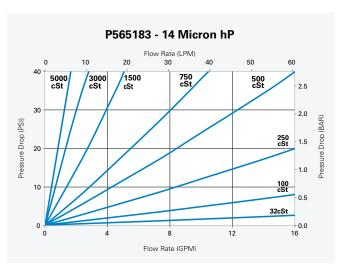
LUBRICANT FILTERS





















Global Presence with a Local Touch

At Donaldson, we've built a strong, flexible and responsive distribution network to serve our customers around the world.

Localized Manufacturing – It starts with 30+ manufacturing locations around the world – producing most filters in the regions where they're used.

Primary Distribution Centers – Filters then move to our regional warehouses and distribution center hubs - meaning the filters you need are never far away.

Logistics – We work with a network of transportation and logistics companies, consolidators and cross-docking facilities to deliver products to distribution partners quickly and efficiently.

Distribution Partners – We've built one of the largest, strongest and most responsive distributor networks in the filter industry - meaning you can find the filters and support you need, nearly anywhere in the world.





Donaldson Company, Inc. Minneapolis, MN USA

855-518-7784 (USA/Canada)

MyCleanDiesel.com donaldsonfilters.com

Need a Clean Solution?

As a global organization, we have offices throughout the world. Please direct your inquiry to clean.solutions@donaldson.com This will enable us to address your inquiry in the shortest possible time.

Latin America Europe & Middle East Greater China
Caribbean South Africa Japan

Australia

Brochure No. F111500 ENG (10/15)

© 2015 Donaldson Company, Inc. All rights reserved. Donaldson Company, Inc. reserves the right to change or discontinue any model or specification at any time and without notice. Printed in the U.S.A.